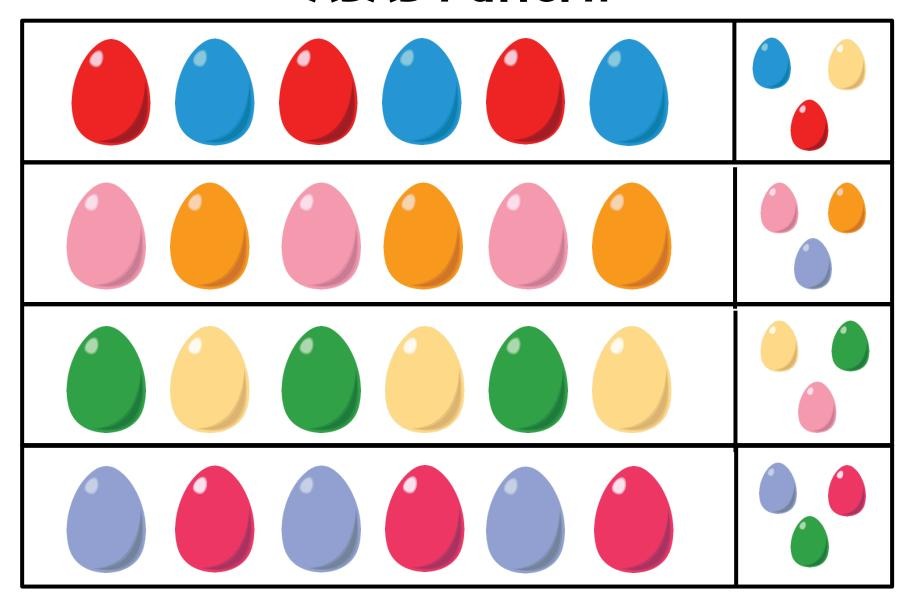
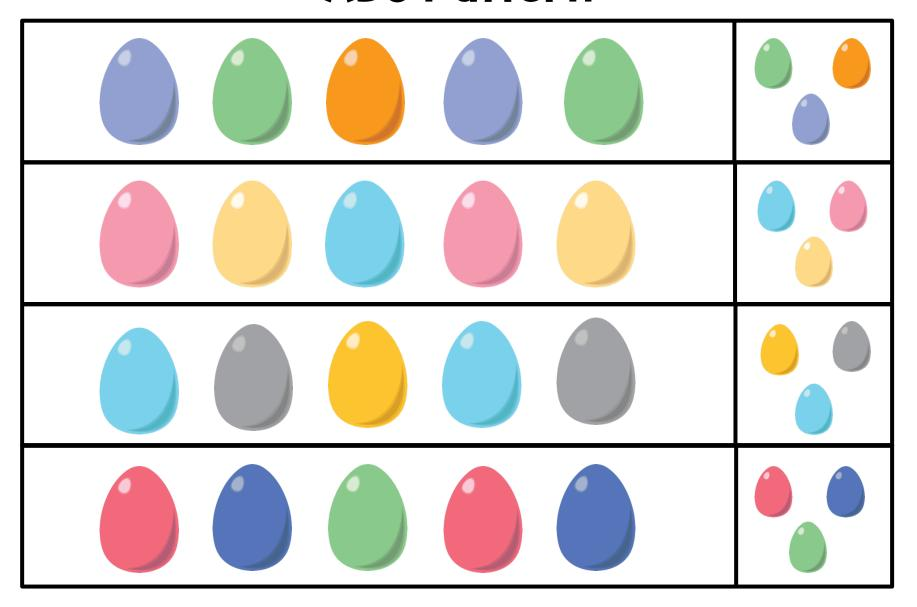
Thank you for downloading!

- This printable is for personal or classroom use. By using it, you agree to not copy, reproduce, or change any content from the download, except for your own personal, non-commercial use.
- You may not redistribute the contents of my downloads in whole or in part, for any reason.
- If you found this pdf on a site other than teachingmama.org, it is being used in violation of my copyright. Please email me at angela@teachingmama.org if you see this.
- Please do NOT link directly to the pdf file online (people must be able to visit my website to get the pdf).
- Do NOT upload this file to a shared website (dropbox, mediafire, 4shared.com, forums, or your own blog).
- I hope you can use this printable in your own home or classroom setting. If you liked this printable, I would love it if you shared the link to my blog to others who may be interested.
- Thank you for agreeing to my Terms and Conditions and Happy Learning!
- -Angela @ Teaching Mama
- Clip art credit goes to: Rainbow Doodle Shop
- Directions: Observe the egg patterns. At the end of each row, circle the egg that comes next in the pattern.

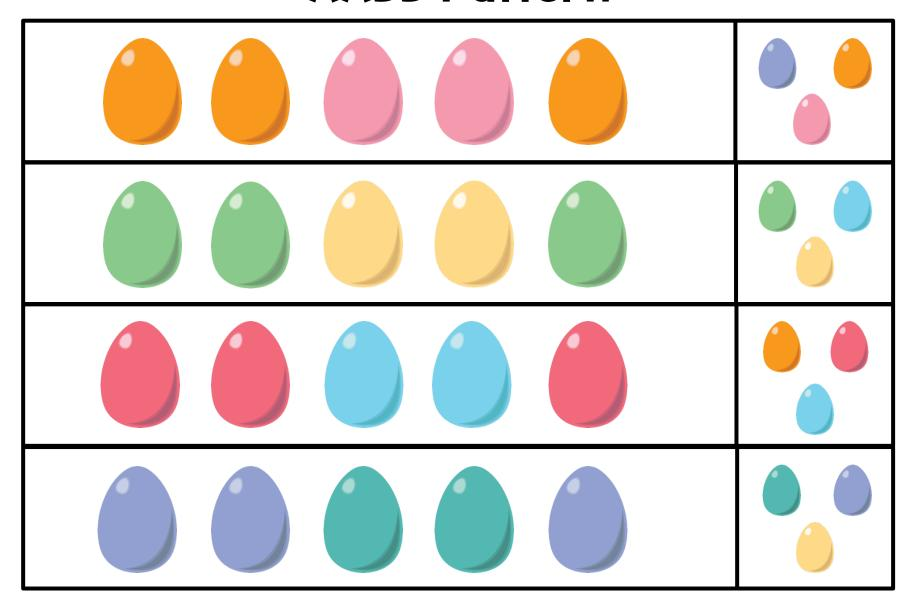
ABAB Pattern



ABC Pattern



AABB Pattern



AAB Pattern

