
L is for Leaves

FREE Printable Packet for Preschoolers



© 2014 teachingmama.org
Clip art by Simply Brenna

Thank you so much for choosing to download this packet! Before printing, please take a look at my Terms and Conditions.

- 1. This printable, *L* is for Leaves, is for personal or classroom use. By using it, you agree to not copy, reproduce, or change any content from the download, except for your own personal, non-commercial use.
- 2. You may not redistribute the contents of my downloads in whole or in part, for any reason.
- 3. If you found this pdf on a site other than teachingmama.org, it is being used in violation of my copyright. Please email me at angela@teachingmama.org if you see this.
- 4. Please do NOT link directly to the pdf file online (people must be able to visit my website to get the pdf).
- 5. Do NOT upload this file to a shared website (dropbox, mediafire, 4shared.com)

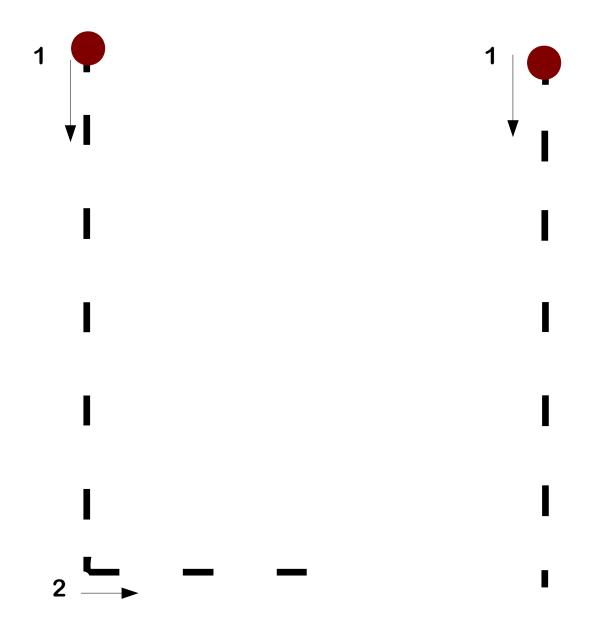
I hope you can use this printable in your own home or classroom setting. If you liked this printable, I would love it if you shared the link to my blog to others who might be interested. I also love seeing pictures of your children using my teaching ideas. Please feel free to post pictures of your children using it on my facebook page or email me at angela@teachingmama.org.

Thank you for agreeing to my Terms and Conditions and Happy Learning!



© 2014 teachingmama.org
Clip art by Simply Brenna


© 2014 teachingmama.org




These objects have the letter I in its name. Underline the letter I in each word.




leaf



ladybug




lightbulb



lemon

© 2014 teachingmama.org

Circle or stamp the picture to complete the pattern.



Clip art by Simply Brenna


© 2014 teachingmama.org

Draw a line from the leaf to its matching color.



green yellow red brown

Count the leaves and circle or stamp the correct number.



Count the leaves and circle or stamp the correct number.

